# 67" LILITH SINGLE SLIPPER COPPER TUB

Cat. No.





L: 67-%" W: 37-½" H: 33-¾"

Rim: 3" W

Water depth: 14-1/2" to overflow

## The following is recommended for COTDS tubs without faucet holes:

•Faucet: Part #4602, 4604, or 7082 •Freestanding bath supplies: Part# 4502


·Leg tub drain: Part# 5599LT



Overflow can be drilled.
With overflow drilled this tub
requires drain 5599 E.
Tubs that have been
drilled with overflow are
"special order" and
are not returnable.

Gallon Capacity without OF: 101
Shipping Weight: 250 lbs.
Empty Weight: 125 lbs.
Filled Weight without OF: 969 lbs.
Filled Weight with OF: 545 lbs.





(Air jet configuration if system is added, more info on page 2.)

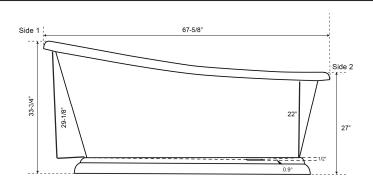
Dimensions and specifications subject to change without notice.

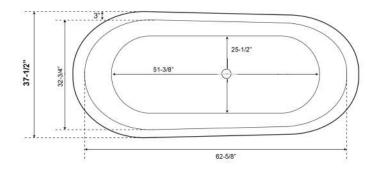
## **Features:**

- ► Single slipper
- ► Constructed of 16 gauge copper (Copper is a living finish and will patina over time)
- ► Hammered mexican finish inside and outside
- ▶Rim: 3"
- ▶ Bottom interior hammered
- ► No faucet holes
- ► No overflow
- ► Decorative base included
- ► Hand-crafted construction makes each tub unique
- ► New: Air jet system now available, more info on page 2

#### **Tub Finish:**

MF Mexican Finish Interior & Exterior





## Cat. No. AIR KIT 1. AIR KIT 2





- A AIR JET Bottom air jets for maximum bubble action.
- B BLOWER The heart of the massage system.
- C MANIFOLD Double back flow security prevention device.
- D FLEXIBLE PVC HOSING IAPMO certified.
- E MAIN AIR INTAKE HOSE High temperature and pressure resistant.

## Air Kit is installed in tub before shipment

## Features:

- ► Cord for remote receiver module is 68"
- ► Electrical cord for blower is 34"
- ► Blower 12-1/2" x 7"
- ▶ 750 Watt blower motor operates system
- ➤ 300 Watt air heater warms air
- ► System powered by 120V
- ▶ 16 brass air jets placed in bottom of tub
- ► Each air jet has 24 holes
- ► Air jet caps available in white (AIR KIT 1) or black (AIR KIT 2)
- ► Includes 1¼" x 3' main air hose plus 11/4" x 9' extension hose
- ► Automatic system purge after each use
- ► Automatic safety timer turns off system after 20 minutes
- ► Includes water tight remote control
- ► Compatible with most acrylic, copper and resin tubs with no feet
- ► Not available with cast iron tubs or tubs with feet

### INSIDE TUB VIEW - WILL VARY BY TUB DESIGN



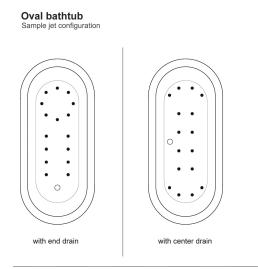
Air Jet

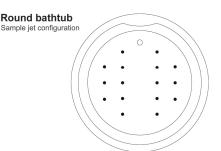



Remote



Blower








Rectangular bathtub

Sample jet configuration





These diagrams are general representations. Jet placement may vary dependent on tub shape

